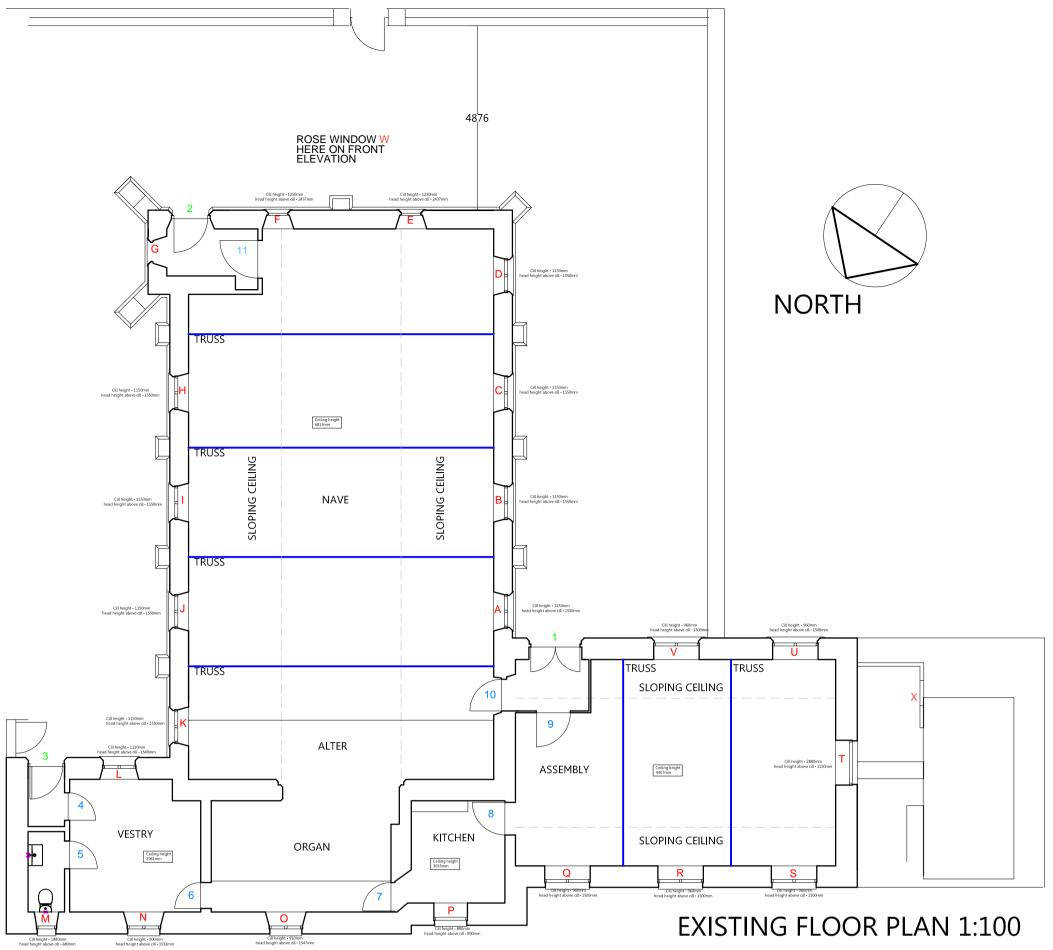

EXISTING NORTHEAST ELEVATION 1:100





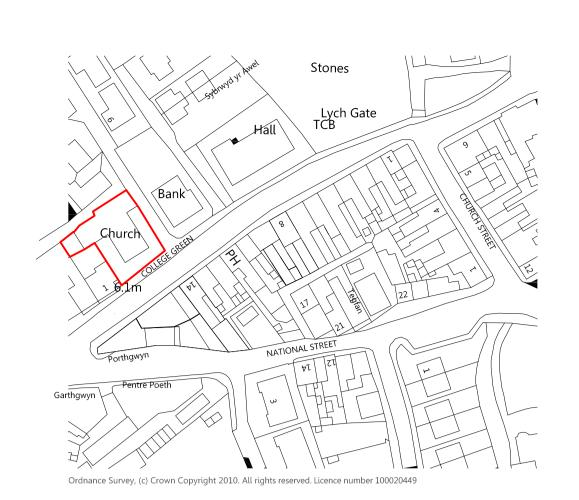








ADDRESS:-BETHANY CHURCH COLLEGE GREEN TYWYN GWYNEDD WALES LL369BS



LOCATION PLAN 1:1250



ALL	DIMENSION	CALE FROM THIS DRAWING. NS TO BE CHECKED ON SITE. NNS SHOULD NOT BE MADE.	© THIS DRAWING MAY NOT B / PUBLISHED WITHOUT THE PERMISSION O		
REV:	DATE:	DESCRIPTION:	DRAWN:	CHECKED:	
A	05.03.18	FIRST ISSUE	SJP	SJP	
PLANNING APPLICATION NUMBER:-C18/0221/09/LL					

## COLOUR KEY FOR PHOTOGRAPHIC DETAILS:-

## WINDOWS ARE MARKED IN RED AND LABELLED ALPHABETICALLY A TO X EXTERIOR DOORS ARE MARKED IN GREEN AND LABELLED NUMERICALLY 1 TO 3

INTERIOR DOORS ARE MARKED IN BLUE AND LABELLED 4 TO 11

PHOTOGRAPHS TAKEN DURING AUGUST 2018



CLIENT: Mr. Lee Taylor mue Existing Plans & Elevations Location Plan

12 FAENOL ISAF TVWYN GWWNEDD. LL36 ODW T/F - (01654) 288030 E - info@spencerpugheassociates.co.uk

PROJECT: Tywyn Church SCALE SIZE AS STATED A1 PROJECT NO: DRAWING NO: 1727 1727/01

WORKSTAGE Planning REVISION: A